

Investment Management Speaker: Archil Gachechiladze, Deputy CEO

Private Banking update and new products

Asset Management – new initiative

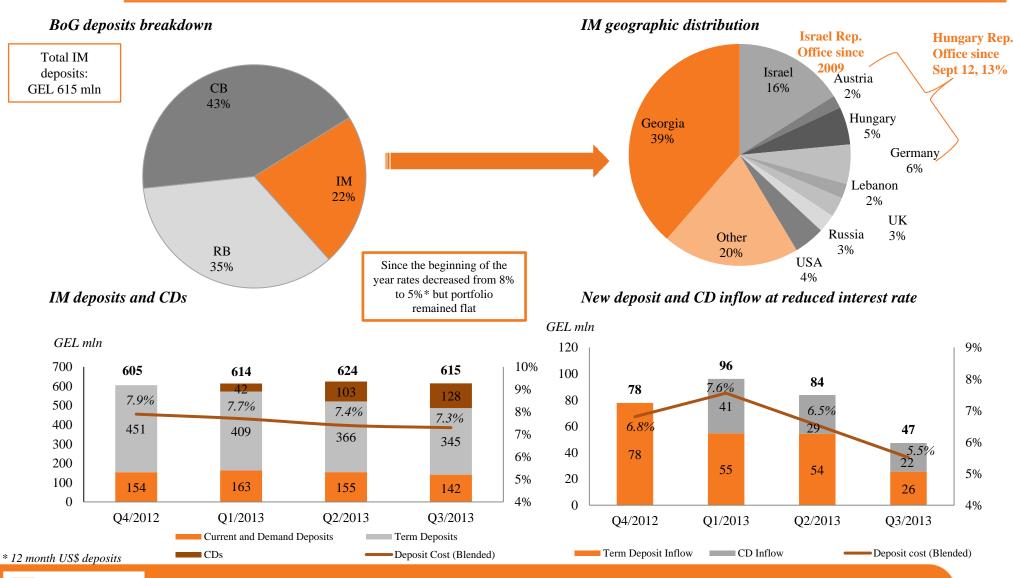
Research

Wealth Management initiative



Page 2 November 2013 www.bankofgeorgia.ge/ir

Deposits



BANK OF GEORGIA
HOLDINGS PLC

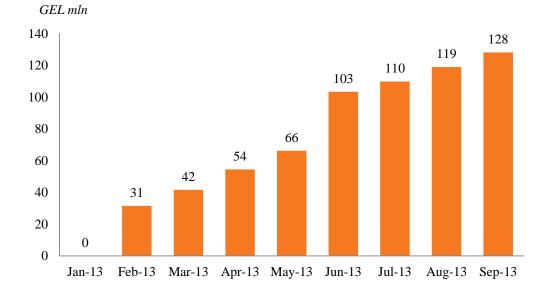
www.bogh.co.uk

www.bankofgeorgia.ge/ir


November 2013

Certificate of Deposit – new introduction

- Certificates of Deposit introduced in the beginning of 2013
- Certificates of Deposits (CDs) are non-callable instruments and thus significantly reduce the risk of liquidity shocks in bad times
- Therefore regulator has lower liquidity requirement for CDs than for deposits
- While reducing interest rates on deposits significantly, we offered certain incentives for CD investors and converted 21% of the portfolio into CDs



- Due to regulatory changes Swiss and Austrian banks are avoiding fiduciary accounts, but are willing to distribute BoG tradeable CDs among their clients
- End of November we are launching tradeable CDs to be offered through Swiss and Austrian Private Banks







Private Banking update and new products

Asset Management – new initiative

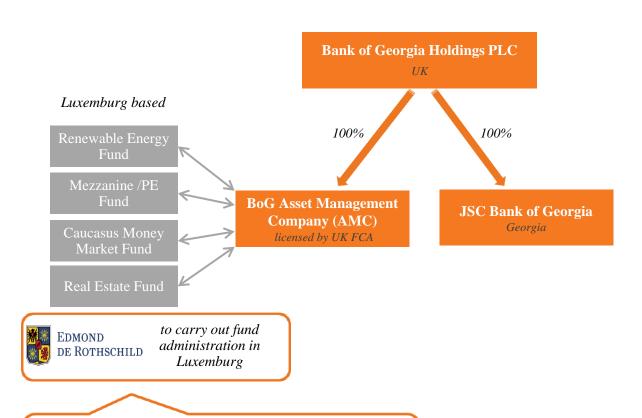
Research

Wealth Management initiative



November 2013

Asset management creates new opportunities for investors



- As deposit rates decrease, investors are looking for alternative investment opportunities in Georgia, while offering is limited: there is no stock market, and minority investments in private companies are plagued with risks.
- Bank of Georgia Asset
 Management offers a package of
 portfolio investments at various
 levels of risk appetite.

European investors have a strong preference and often regulatory requirements to invest in European structures only

HOLDINGS PLC www.bogh.co.uk www.bankofgeorgia.ge/ir November 2013

Private Banking update and new products

Asset Management – new initiative

Money Market Fund

Mezzanine/Private Equity Fund

Renewable Energy Fund

Real Estate Fund

Research

Wealth Management initiative



www.bogh.co.uk www.bankofgeorgia.ge/ir November 2013

Caucasus Money Market Fund: arbitrage opportunity

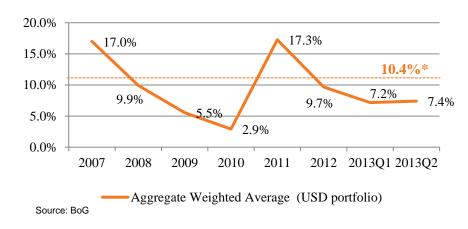
Rationale for the opportunity

- Caucasus is under-researched and under-discovered by investors
- Yet three Caucasus countries have stable economies, strong banking sector and much lower debt level than most of Eastern Europe
- Georgia, Azerbaijan and Armenia offer an excellent opportunity to diversify portfolio for Western investors
- Ongoing effort by banks, driven by national banks, to de-dollarize balance sheets, creates particularly favorable environment for investing in local currencies

Project profile:

- BoG to set up US\$200mln fund in 2014 targeting high single digit returns for its investors
- 1-3 months liquidity access
- The Fund to be initially invested in Georgian assets, and expended to Armenia and Azerbaijan
- To keep a low risk profile and achieve targeted returns we will invest in the mix of: sovereign treasury debt instruments in South Caucasus (Georgia, Armenia, Azerbaijan) and bank deposits in local currencies and US\$

2007-2013 yields by BoG Treasury (percent)



Bank of Georgia expertise

- BoG for more than 6 years has profitably placed its own funds in bank deposits and sovereign bonds in all three countries in Caucasus and repeatedly received high single digit or even double digit yields
- BoG has an experienced research team covering Georgia and Azerbaijan macro, as well as different sectors of Georgian economy and debt securities of several prominent Georgian issuers
- The bank has more than 10 years experience assessing credit risk of the banks in the region

^{*} Yields on US\$ investments taking into consideration exchange rates for each year; Average yield is calculated on 2007-2012 full year results



www.bogh.co.uk www.bankofgeorgia.ge/ir November 2013 Page 8

Private Banking update and new products

Asset Management – new initiative

Money Market Fund

Mezzanine/Private Equity Fund

Renewable Energy Fund

Real Estate Fund

Research

Wealth Management initiative



www.bogh.co.uk www.bankofgeorgia.ge/ir November 2013

Mezzanine/PE Fund: funding growth

Rationale for the opportunity

- Number of high performing companies, with whom BoG is familiar through its corporate lending, are experiencing shortage of growth capital
- There is a shortage of players in Georgia offering growth capital to mature successful companies
- Senior debt providers in Georgia as a rule are unwilling to share expansion and other transformational risks even with their most capable borrowers

Project profile:

- BoG to seed US\$100mln fund in 2014 and raise equity from investors
- The Fund will provide growth capital to high performing Georgian (potentially Azerbaijani and Armenian) companies
- Fund will offer limited horizon participation (up to 3-5 year)
- Fund will always retain exit options, including put-option and tagalong/drag- along rights
- Fund will target up to 20% IRR on its investments
- When opportunity presents itself, Fund will also share in equity upside
- Fund will have 10 year horizon

Investment Projects currently under review

JSC Nikora is a leader in Georgian meat processing sector and an owner of 89 stores around Georgia. Company wants to establish large commercial pig farm in 2014 and is seeking up to US\$5 mln equity or quasi-equity financing.



Chain of neighborhood stores 2 Nabiji (2 Steps) has grown from 6 to 16 in last two years. Company's goal is to have 50 stores by 2016. They are seeking up to US\$1.5 mln



JSC Healthy Water bottles and sells one of the top Georgian mineral water brands – Nabeghlavi. Currently company is seeking up to US\$10 mln equity or quasi-equity which will be used for financing a new bottling factory



HOLDINGS PLC www.bogh.co.uk www.bankofgeorgia.ge/ir November 2013 Page 10

Private Banking update and new products

Money Market Fund

Mezzanine/Private Equity Fund

Renewable Energy Fund

Real Estate Fund

Research

Wealth Management initiative



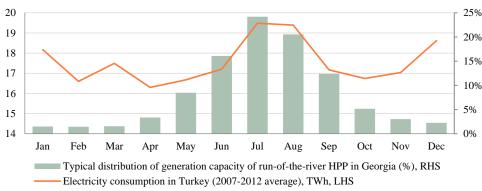
Page 11 November 2013

Renewable Energy Fund: right time to invest

Rationale for the opportunity

- Strong potential in renewable energy the cheapest electricity in the region, strong demand in Turkey for electricity
- Build-Operate-Own (BOO) scheme offered to investors in hydropower (vs. more "traditional" Build-Operate-Transfer (BOT))
- Strong prospects for export development: Based on TEIAS forecasts Turkey will have an electricity deficit of 82-118 TWh by 2020.
- Georgian hydropower is one of the cheapest options for Turkey to fill its electricity deficit while the average tariff in Turkey has been at US\$ 0.09 and above
- A powerful transmission line (500kv) connecting Georgian electricity system with Turkey completed in 2013

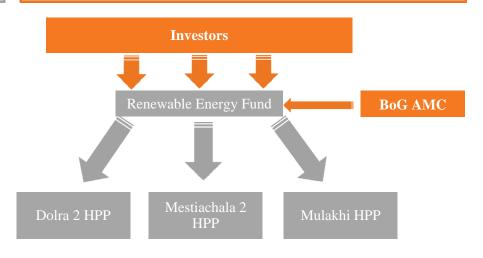
Hydroelectricity supply seasonality in Georgia nicely matches electricity demand peaks in Turkey



Source: TEIAS, Deloitte HIPP, BoG analysis

Project profile:

- BoG to set up US\$100M private equity fund, with BoG and partner seed capital of US\$10M
- Develop medium size (up to 30MW installed capacity) hydro power plants
- The targeted projects are within geographic proximity which will reduce challenges (and costs) of logistics
- Leverage BoG experience in Georgian markets, including in funding HPP projects
- Fing on-board highly experienced international developer of HPP projects to acquire a strong technical expertise



BANK OF GEORGIA
HOLDINGS PLC

www.bogh.co.uk

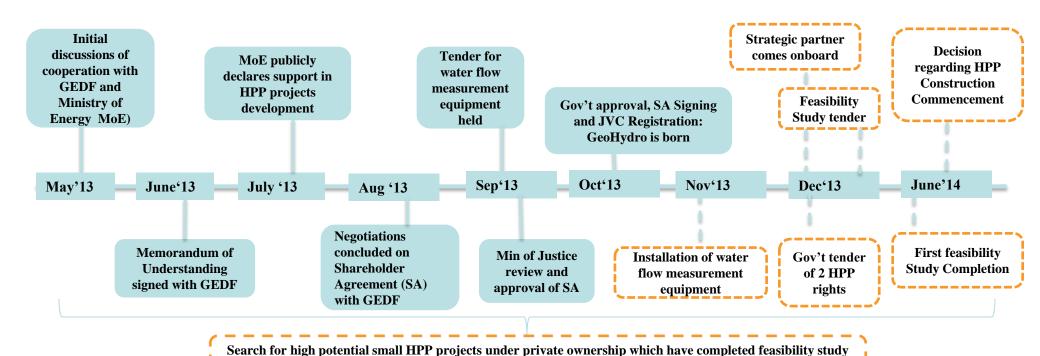
www.bankofgeorgia.ge/ir

November 2013

Renewable Energy Fund: milestones

- Renewable Energy Fund (REF) will source its HPP projects from:
 - Ministry of Energy (MoE), via partnership with government owned and MoE controlled Georgian Energy Development Fund (GEDF)
 - Private entities having gone through initial stages of HPP project development

Bank of Georgia and Gov't owned GEDF established JVC with BoG owning 85% stake and GEDF 15%



BANK OF GEORGIA
HOLDINGS PLC

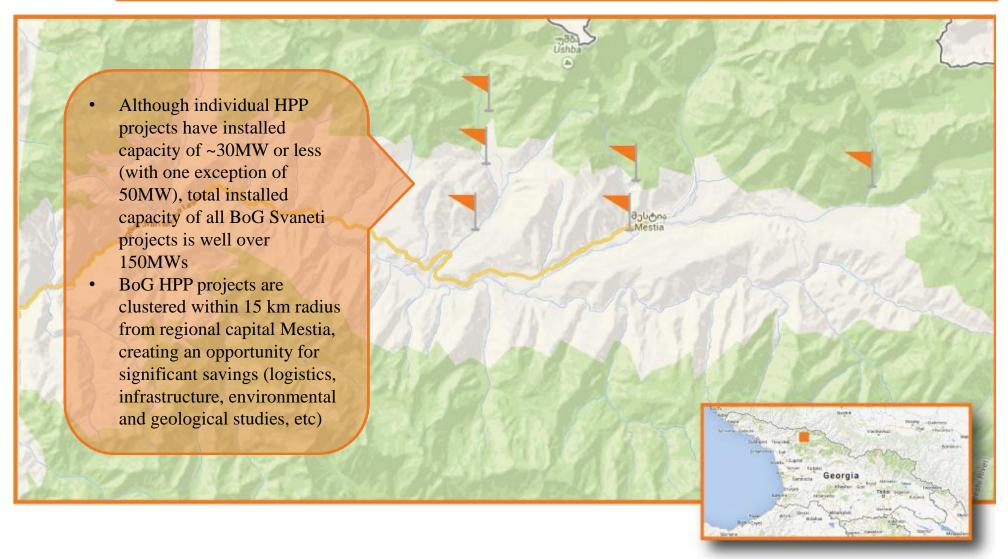
www.bogh.co.uk

www.bankofgeorgia.ge/ir

November 2013

and/or initiated construction works

Renewable Energy Fund: cluster of projects





November 2013 Page 14

BoG's potential co-manager for Renewable Energy Fund

- Strategic Partner Company CEO and CTO visited Georgia in August 2013 and undertook site visit together with BoG team and local technical team to several potential sites in Svaneti. In October their team of experts also visited Georgia to conduct a field study
- The company has expressed strong interest in cooperation in development of these projects
- Currently negotiations underway to comanage REF once it is set up
- Terms under discussion:
 - 30-45% participation from the Company in management and taking responsibility for the technical execution of the projects
 - Matching their commitment with proportional participation in seeding of the REF (c.US\$ 4M along with BoG US\$6M)

www.bogh.co.uk

- From The company has been active since 1980s in small hydro and wind energy
- Project pipeline of >1,000 MW, of which by 2015 min 300 MW will be developed (investment of € 600 - 800 million)
- Presence in 7 countries in Europe and South America.
- For Their projects include:
 - Developed 10 small Hydros in Portugal (3 of them still owned and managed by the company)
 - Sold Spanish subsidiary that owned 10 small Hydros in 2011
 - Developing portfolio of 150 MW small Hydros in Chile (water rights secured)



November 2013 www.bankofgeorgia.ge/ir

Private Banking update and new products

Asset Management – new initiative

Money Market Fund

Mezzanine/Private Equity Fund

Renewable Energy Fund

Real Estate Fund

Research

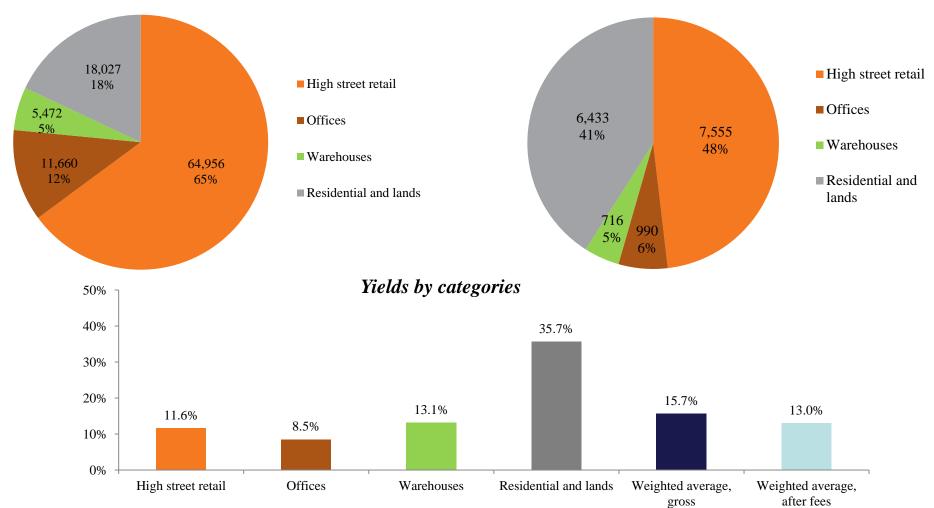
Wealth Management initiative



November 2013 Page 16

Portfolio of assets,

Distribution of assets by categories, US\$'000 (excl. VAT) Distribution of revenue by categories, US\$'000 (excl. VAT)





November 2013 www.bankofgeorgia.ge/ir

NAV upon launch

Real Estate Fund NAV upon launching

Amounts in US\$ if not specified otherwise GEL/US\$ exchange rate 1.65

BoG Group ownership	US\$	%
Third party high street retail	60,000,000	60%
Subtotal to be raised	60,000,000	60%
BoG Group: warehouses	5,471,969	5%
BoG Group: retail	4,956,127	5%
BoG Group: offices	11,660,359	12%
BoG Group: residential developments & land plots	13,026,614	13%
BoG Group: cash equity	5,000,000	5%
BoG contribution	40,115,070	40%
GRAND TOTAL	100,115,070	100%

Real Estate Fund NAV upon launching

Amounts in US\$ if not specified otherwise GEL//US\$ exchange rate

1.65

ITEM	AMOUNTS
Cash & cash equivalents	5,000,000
Real Estate	
High street retail	64,956,127
Offices	11,660,359
Warehouses	5,471,969
Land for future development	13,026,614
Total real estate	95,115,070
NET ASSET VALUE (NAV)	100,115,070



Page 18

Key terms

Key terms	
Fund type	Equity REIT
Domicile	TBD
Asset class	Real estate and companies possessing real estate
Property type	Commercial (high street retail, offices and warehouses) and residential developments
Geographic focus	Georgia
Fund size	US\$100 million
Term	Evergreen
Management fee (REIT)	1.2% of portfolio value net of land and residential developments payable quarterly in arrears
Management & developer fees (residential developments only)	6% of total project cost incl. land value payable quarterly in arrears throughout development stage
Performance fee (residential developments only)	20% of IRR with a high watermark of 10% p.a. payable upon completion of each project
Anchor investor	JSC Bank of Georgia
Anchor investor's expected investment & share	US\$40 million/40%
Management company	JSC m2 Real Estate
Auditor	[Ernst & Young Georgia LLC]
Property appraisals	[Cushman & Wakefield]



M2 Real Estate experience in housing developments







Housing project on Chubinashvili St., Tbilisi, Georgia

-Status: Completed

-Launched in 09/2010

-Completed in 09/2012

-Total number of apartments: 123

-Apartments sold: 100%

-IRR (est.): 47%



Housing project on Tamarashvili St., Tbilisi, Georgia

-Status: Under construction

-Launched in 04/2012

-Expected completion in 05/2013

-Total number of apartments: 522

-Apartments sold: 83%

-Expected IRR: 46%



M2 Real Estate: new housing projects

Tamarashvili 13 Development

m2 Real Estate affordable housing projects' comparison

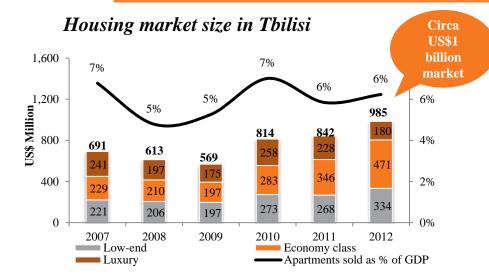
Amounts in US\$ if not specified otherwise

	Total of 3 new projects	13 Tamarashvili st. project	Comparison
Land area, m2	17,611	15,000	+17%
Building area, m2	83,620	63,247	+32%
Efficiency ratio (sellable area/building area)	74%	66%	+12%
Project duration, years	2.5	2.5	+0%
Expected revenue, US\$ (incl. VAT)	74,882,024	50,761,065	+48%
Project estimated cost (incl. VAT)	54,146,701	40,439,943	+34%
VAT	5,380,435	3,515,621	+53%
EBITDA	17,317,702	11,516,069	+50%
Estimated ROE of the project	39%	28%	+40%
Estimated IRR of the project	72%	46%	+57%
m2RE ownership	100%	100%	0%
Net income of the project	13,051,655	5,784,676	+126%
Financing structure	0.530.000	5 400 000	· F.00/
Equity (land value)	8,530,000	5,400,000	+58%
Cash equity	5,000,000	3,000,000	+67%
Equity	13,530,000	8,400,000	+61%
Pre-sales	31,116,701	22,039,943	+41%
Debt	9,500,000	10,000,000	-5%
Total	54,146,701	40,439,943	+34%
Project costs			
Demolition costs	244,286	0	
Soft costs	1,254,306	1,018,386	+23%
Land cost	8,530,000	5,400,000	+58%
Construction costs	30,501,667	21,390,601	+43%
Other costs (marketing, management, insurance and			
brokerage fees and taxes)	4,043,602	2,615,160	+55%
VAT	6,042,247	4,227,592	+43%
Interest	1,962,814	4,710,568	-58%
Contigency	1,567,779	1,077,636	+45%
Total	54,146,701	40,439,943	+34%



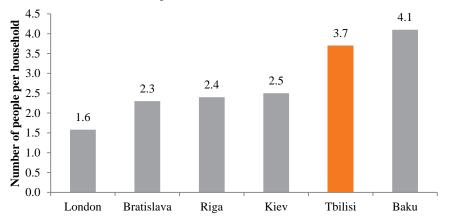
ww.bogh.co.uk www.bankofgeorgia.ge/ir November 2013 Page 21

Tbilisi housing market



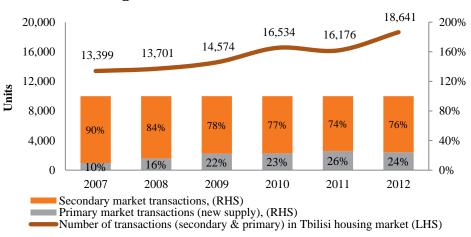
Source: NPRG, Gremic, Paragon, company own data

Household size in Tbilisi



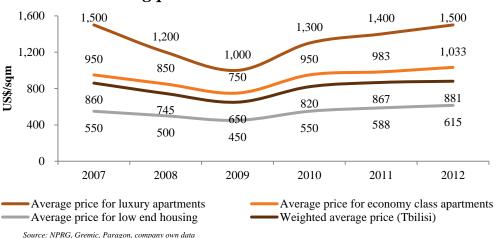
Source: NPRG, Gremic, Paragon, company own data

Housing stock sold in Tbilisi



Source: NPRG, Gremic, Paragon, company own data

Housing prices in Tbilisi



BANK OF GEORGIA
HOLDINGS PLC

www.bogh.co.uk

www.bankofgeorgia.ge/ir

November 2013

Private Banking update and new products

Asset Management – new initiative

Research

Wealth Management initiative



November 2013 Page 23

...and all of this is supported by strong in-house research

Launched in June 2012

Sector coverage:

- **Mydropower**
- **Tourism**
- Agriculture

Corporate coverage:

- Georgian Oil and Gas Corporation
- **⋈** Georgian Railways

Macro coverage:

- Georgian economy
- Azerbaijan economy economist for Azerbaijan has joined the research team and Azerbaijan economic coverage will be available before end 2013.



- Acts as the first contact for investors for information on Georgia
- Provides insight into Georgian sectors and economy (Azerbaijan in the future) to Asset Management and Wealth Management platforms
- Supports corporate business in attracting more clients and investments into the country
- Is accessible online, free of charge at web-site: www.bogr.ge

Page 24



Research: key takeaways

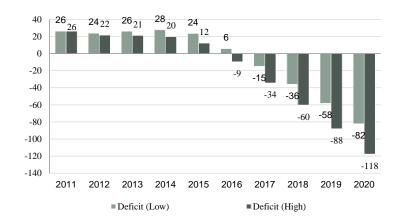
Hydropower – key takeaways:

- Georgia boasts an electricity production potential of 32 TWh annually, or 4.5x larger than its 2012 generation.
- Turkish electricity demand grows on average 7% annually and according to Turkish TEIAS the country is on the way to posting a deficit of 82-118 TWh by 2020.
- A new 500kv line connecting Georgia to Turkey is completed in 2013 increasing capacity to export electricity to Turkey 4.6x.

Tourism – key takeaways:

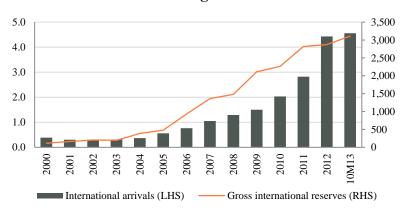
- Annualized 10M13 numbers suggest that Georgia is on track to host around 5.5mn international visitors or 1.2x of its current population in 2013. The number of international arrivals was up 56% y/y in 2012 to 4.4mn.
- We forecast 8.8mn international arrivals or 2x of Georgia's population in 2019. To compare Croatia, Cyprus, Estonia and Montenegro hosted 2.3x, 2.1x, 2.0x and 1.9x of their respective populations in 2011.
- Increasing tourism receipts contribute to growth in international reserves: NBG's net FX buying reached US\$ 555mn in 9M13, or 3.6x of that in 9M12.

Estimated Electricity deficit in Turkey 2011-2020 (TWh)



Source: TEIAS, BOGR

International arrivals and gross international reserves



Source: National Bank of Georgia and Georgian National Tourism Agency

BANK OF GEORGIA HOLDINGS PLC

www.bogh.co.uk www.bankofgeorgia.ge/ir November 2013 Page 25

Research: key takeaways continued...

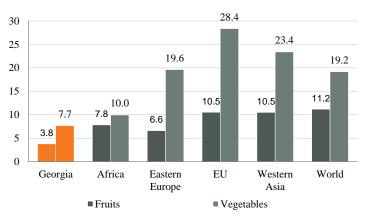
Agriculture – key takeaways:

- Agricultural yields in Georgia remain 2.9x below global average yields on fruit and 2.5x on vegetables, and 1.7x and 2.6x lower than Eastern European fruit and vegetable yields, respectively.
- State investments will introduce irrigation up to 278tha by 2017, more than 11x the current 25tha. Georgia has renewable water resources of around 14,000m3 per capita or 14x the 1,000m3 threshold for national water scarcity.

Georgian Economy – key takeaways:

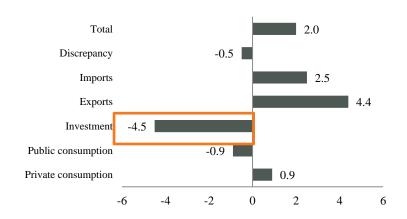
- Given the weakened investor confidence between two election periods in late 2012 and 2013 the economy had slowed down to 1.7% in 1H13.
- However, the simple calculations suggest that if the investment had been flat, the growth of GDP would have been back to historical average of around 6%.

Agriculture yield comparison, 2011 tonnes/ha



Source: FAOStat, BOGR

Contribution to the annual nominal GDP growth (1H13 vs 1H12, % change y/y



Source: IMF: Regional Economic Outlook, with reference to GeoStat



November 2013 Page 26

Private Banking update and new products

Asset Management – new Initiative

Research

Wealth Management initiative



Page 27 November 2013

Wealth Management distribution



- European asset management structure investing in Caucasus
 ✓
- EU residency permit possibilities
 ✓

Diversifying and growing portfolio of offerings to wealth management and private banking customers



November 2013 Page 28

Q&A





Forward looking statements

This presentation contains forward-looking statements that are based on current beliefs or expectations, as well as assumptions about future events. These forward-looking statements can be identified by the fact that they do not relate only to historical or current facts. Forward-looking statements often use words such as anticipate, target, expect, estimate, intend, plan, goal, believe, will, may, should, would, could or other words of similar meaning. Undue reliance should not be placed on any such statements because, by their very nature, they are subject to known and unknown risks and uncertainties and can be affected by other factors that could cause actual results, and JSC Bank of Georgia and/or the Bank of Georgia Holdings' plans and objectives, to differ materially from those expressed or implied in the forward-looking statements.

There are various factors which could cause actual results to differ materially from those expressed or implied in forward-looking statements. Among the factors that could cause actual results to differ materially from those described in the forward-looking statements are changes in the global, political, economic, legal, business and social environment. The forward-looking statements in this presentation speak only as of the date of this presentation. JSC Bank of Georgia and Bank of Georgia Holdings undertake no obligation to revise or update any forward-looking statement contained within this presentation, regardless of whether those statements are affected as a result of new information, future events or otherwise.



www.bogh.co.uk www.bankofgeorgia.ge/ir November 2013